CHANUKA: CANDLES: HOW TO LIGHT

Chanuka Candles: Light Left to Right; Add Right to Left

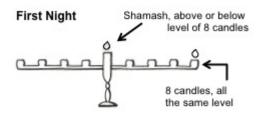
Light *Chanuka* candles from left to right, as you face it, not as it will be seen from outside the window. Add the new candle from right to left. For example, on the first night, put the candle on the extreme right of the *menora*.

To set up and light Chanuka candles:

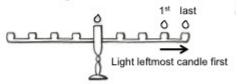
- Set up the candles starting from the right side of the *menora*.
- Light the *shamash* candle and hold it while you say the blessings:
 - Lehadlik ner shel Chanuka.
 - She'asa nisim l'avoteinu ba'yamim ha'heim ba'zman ha'zeh.
 - (And on the first night, add) She'hecheyanu.
- Light the left-most candle first and proceed to the next candle on the right, and so on.
- Once you have lit the first candle each night, say <u>ha'neirot hallalu</u> (this is a <u>halacha</u>).

NOTE Once the *menora* has been lit, you may not turn or move it, even to the window.

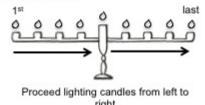
NOTE Saying *Ma'oz Tzur* is a widespread custom but is not required.



Second Night



Eighth Night



Chanukiah

Chanuka: Candles: Lighting on Friday

On Friday of *Chanuka*, light *Shabbat* candles after *Chanuka* candles; at least one *Chanuka* candle must burn until at least 30 minutes after dark.

If a *man* forgets to light the *Chanuka* candles, he may still light them until sunset or until he says *Mizmor shir l'yom haShabbat*, whichever comes earlier.

But women start *Shabbat* when they light the *Shabbat* candles and so they may not light *Chanuka* candles after lighting *Shabbat* candles.

Chanuka: Candles: SheHecheyanu on Later Days

Say *she'hecheyanu* the first time you light *Chanuka* candles each year:

- Even if your first time is the second or subsequent nights.
- Even if someone lit for you the previous night.

© Copyright 2025 Richard B. Aiken | www.practicalhalacha.com